

Advanced Math and Science Academy Charter School

Family-School Relationships Survey Spring 2018







Summary

Topic Description	Results	Benchmark
Academic	78 %	
Administration	80%	
Board	51 %	
Communication	77%	
Family Support Families' perceptions of the amount of academic and social support that they provide their child with outside of school.	57 %	
Other	53%	
School Climate Teachers' perceptions of the overall school climate.	76% • 4 since last survey	60th - 79th percentile compared to others nationally
School Fit Families' perceptions of how well a school matches their child's developmental needs.	67% 6 since last survey	40th - 59th percentile compared to others nationally
School Safety Perceptions of student physical and psychological safety at school.	77% ✓ 5 since last survey	40th - 59th percentile compared to others nationally

402 responses





Academic

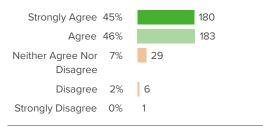
Your average

78%

402 responses

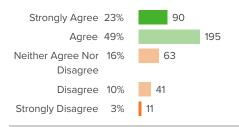
How did people respond?

Q.1: Overall, I would rate the curriculum at my child's school as very effective.



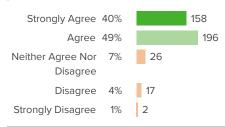
Favorable: 91%

Q.2: I believe the school does a good job at coordinating projects and class work to effectively manage my child's workload.



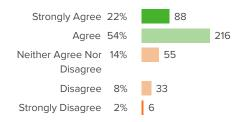
Favorable: 71%

Q.3: I believe my child is being challenged academically at an advanced level to his/her full potential.



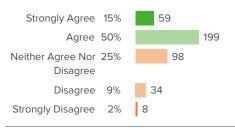
Favorable: 89%

Q.4: The school provides appropriate technological resources to prepare my student for their academic/career success.



Favorable: 76%

Q.5: The school takes into account the specific needs of my student.



Favorable: 65%





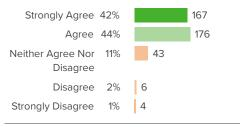
Administration

Your average

402 responses

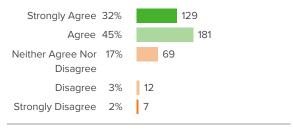
How did people respond?

Q.1: Overall, I would rate the administration at AMSA as very effective.



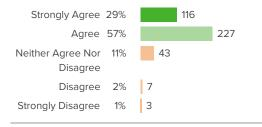
Favorable: 87%

Q.2: The administration is responsive to my concerns.



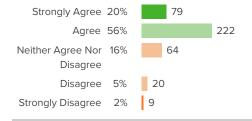
Favorable: 78%

Q.3: The administration appropriately defines and updates school rules and policies.



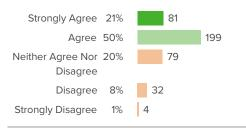
Favorable: 87%

Q.4: The administration and faculty consistently enforce school rules and policies.



Favorable: 76%

Q.5: The administration is connected to what is happening in the classroom.



Favorable: 71%



Board

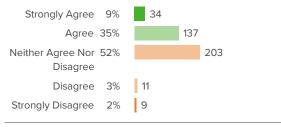
Your average

51%

402 responses

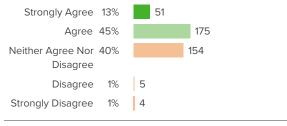
How did people respond?

Q.1: The Board of Trustees adequately represents all of the school stakeholders.



Favorable: 43%

Q.2: The Board of Trustees is dealing with the most important issues to govern and improve the school.



Favorable: 58%





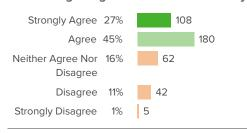
Communication

Your average

402 responses

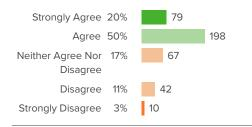
How did people respond?

Q.1: I'm satisfied with the responsiveness of the teachers regarding communications about my student.



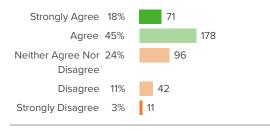
Favorable: 73%

Q.2: I'm satisfied with the content and quality of the teachers' communications about my student.



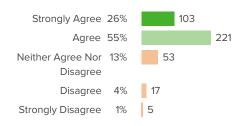
Favorable: 70%

Q.3: Overall, I'm satisfied with the communications with the school counseling department.



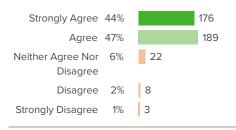
Favorable: 63%

Q.4: Overall, I'm satisfied with the communications with the school as a whole.



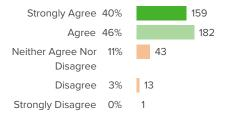
Favorable: 81%

Q.5: The administration communicates with me about important school policies and events.



Favorable: 92%

Q.6: The administration communicates the rationale when making important decisions.

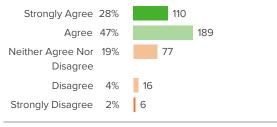


Favorable: 86%





Q.7: My child's school asks parents for input on important school decision-making.



Favorable: 75%





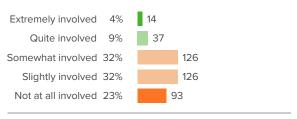
Family Support

Your average

402 responses

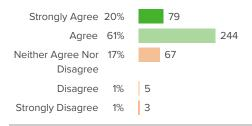
How did people respond?

Q.1: How involved have you been in fundraising efforts at AMSA?



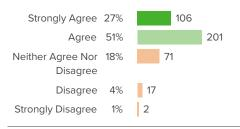
Favorable: 13%

Q.2: To what extent do you agree with the following statement: "AMSA provides appropriate opportunities for me to get involved and help"?



Favorable: 81%

Q.3: To what extent do you agree with the following statement "I feel welcome to visit the school"?



Favorable: 77%





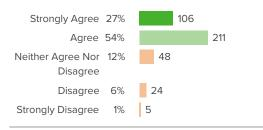
Other

Your average

402 responses

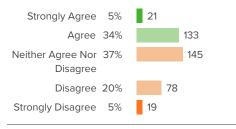
How did people respond?

Q.1: I believe the school enables children of all backgrounds and abilities to excel in all subjects at an advanced level.



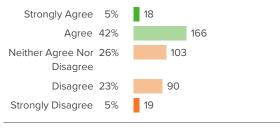
Favorable: 80%

Q.2: The amount of teacher turnover at AMSA is reasonable.



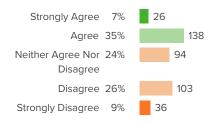
Favorable: 39%

Q.3: My child's school is clean and in good physical condition.



Favorable: 46%

Q.4: The school's facilities are adequate and create a positive physical learning environment (i.e. labs, gym, technology, etc.).

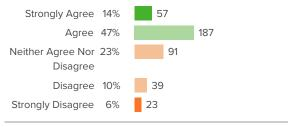


Favorable: 41%



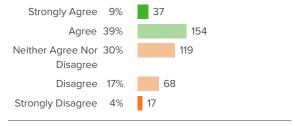


Q.5: The school provides appropriate transportation options for my child to attend school activities.



Favorable: 61%

Q.6: The school appropriately provides opportunities for students from different towns to connect with each other.



Favorable: 48%



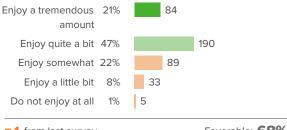


School Climate

Your average Change **76**% since last survey 402 responses

How did people respond?

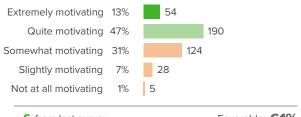
Q.1: To what extent do you think that children enjoy going to your child's school?



▼1 from last survey

Favorable: 68%

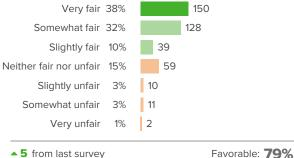
Q.2: How motivating are the classroom lessons at your child's school?



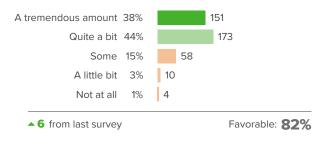
▲ 6 from last survey

Favorable: 61%

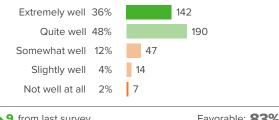
Q.3: How fair or unfair is the school's system of evaluating children?



Q.4: How much does the school value the diversity of children's backgrounds?



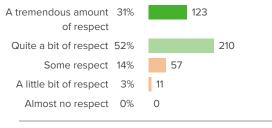
Q.5: How well do administrators at your child's school create a school environment that helps children learn?



▲ 9 from last survey

Favorable: 83%

Q.6: Overall, how much respect do you think the children at your child's school have for the staff?



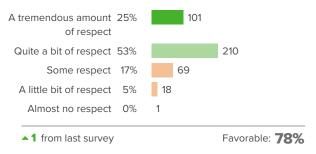
▲ 2 from last survey

Favorable: 83%





Q.7: Overall, how much respect do you think the teachers at your child's school have for the children?





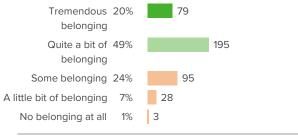


School Fit



How did people respond?

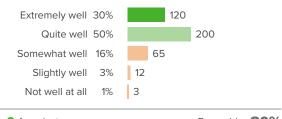
Q.1: How much of a sense of belonging does your child feel at his/her school?



▲ 0 from last survey

Favorable: 69%

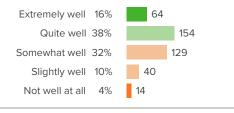
Q.2: How well do you feel your child's school is preparing him/her for his/her next academic year?



▲ 3 from last survey

Favorable: 80%

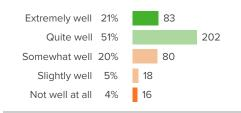
Q.3: How well do the activities offered at your child's school match his/her interests?



▲ 11 from last survey

Favorable: **54%**

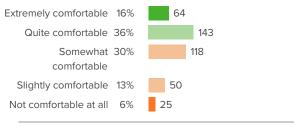
Q.4: At your child's school, how well does the overall approach to discipline work for your child?



▲8 from last survey

Favorable: 71%

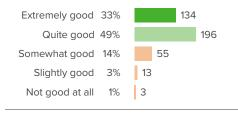
Q.5: How comfortable is your child in asking for help from school adults?



▲ 5 from last survey

Favorable: **52%**

Q.6: Given your child's cultural background, how good a fit is his/her school?



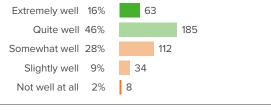
3 from last survey

Favorable: 82%





Q.7: How well do the teaching styles of your child's teachers match your child's learning style?



▲ 16 from last survey

Favorable: 62%



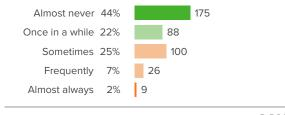


School Safety



How did people respond?

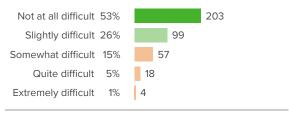
Q.1: How often do you worry about violence at your child's school?



▼ 16 from last survey

Favorable: 66%

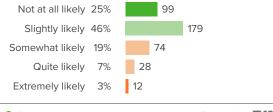
Q.2: If a student is bullied at your child's school, how difficult is it for him/her to get help from an adult?



▼1 from last survey

Favorable: 79%

Q.3: How likely is it that someone from your child's school will bully him/her online?



▲ 2 from last survey

Favorable: 71%

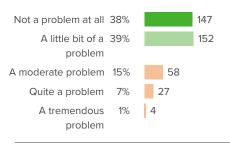
Q.4: Overall, how unsafe does your child feel at school?



▼1 from last survey

Favorable: 93%

Q.5: To what extent are drugs a problem at your child's school?



▼8 from last survey

Favorable: 77%